


Product Datasheet - Technical Specifications



More information in our Web-Shop at **www.meilhaus.com** and in our download section.

Your contact

Technical and commercial sales, price information, quotations, demo/test equipment, consulting:

Tel.: +49 - 81 41 - 52 71-0

FAX: +49 - 81 41 - 52 71-129

E-Mail: sales@meilhaus.com

Downloads:

www.meilhaus.com/en/infos/download.htm

Meilhaus Electronic GmbH | Am Sonnenlicht 2 82239 Alling/Germany

 Tel.
 +49 - 81 41 - 52 71-0

 Fax
 +49 - 81 41 - 52 71-129

 E-Mail
 sales@meilhaus.com

Mentioned company and product names may be registered trademarks of the respective companies. Prices in Euro plus VAT. Errors and omissions excepted.
© Meilhaus Electronic.



PROFIBUS-DP: REMOTE I/O

Save up to 50%

compared to block

and modular I/O

systems. Acromag's

BusWorks® modules

do not require special

buscouplers, racks, or

power supplies.



BusWorks® I/O Modules for Profibus-DP

Acromag's BusWorks 900PB series is a high-performance line of network-ready analog and discrete I/O modules. They feature universal input/output ranges and an intelligent microcontroller to provide extreme flexibility and powerful monitoring and control capabilities. Select from a variety of analog and discrete I/O models to meet your application requirements.

Each module provides a direct network interface for your I/O signals. Unlike "block I/O" devices that combine large, expensive processor blocks with snap-on I/O terminal blocks, 900PB modules handle the network interface and I/O processing in one, compact multi-channel module. This space-saving approach is very cost-effective for systems that need to add a small quantity of I/O channels at existing control sites or network to new remote sites.

To ensure high performance, modules feature an advanced microcontroller technology. On-board address switches and automatic baud rate detection (up to 12 Mbps) simplify installation. Fourway isolation prevents ground loops and increases noise immunity. Indicator LEDs and self-diagnostics help you quickly catch problems.

Inputs

- Thermocouple
- DC current/voltage
- RTD/resistance
- AC current
- Millivolt
- Discrete level/status

Outputs

- DC voltage
- DC current
- Discrete switches

Power

• 12-36V DC

Approvals

Profibus PNO, CE, UL/cUL Class I Div 2





900PB Series ProfiBus-DP I/O Modules

The 900PB series is a high-performance line of networked I/O modules. These units feature universal input/output ranges and an intelligent microcontroller to provide extreme flexibility and powerful monitoring and control capabilities. Select from a variety of analog and discrete I/O models to meet your application requirements.

Each module provides a direct network interface for your I/O signals. Unlike "block I/O" devices that combine a large and expensive processor block with snap-on I/O terminal blocks, 900PB modules handle the network interface and I/O processing in a single, compact multi-channel module. This space-saving approach is very cost-effective for systems that need to add some I/O channels at an existing control site or network new, remote sites.

To ensure unsurpassed performance, these I/O modules employ advanced microcontroller technology. Isolated input, output, power, and network circuits increase noise/transient immunity and prevent ground loops. Status LEDs provide diagnostic feedback.

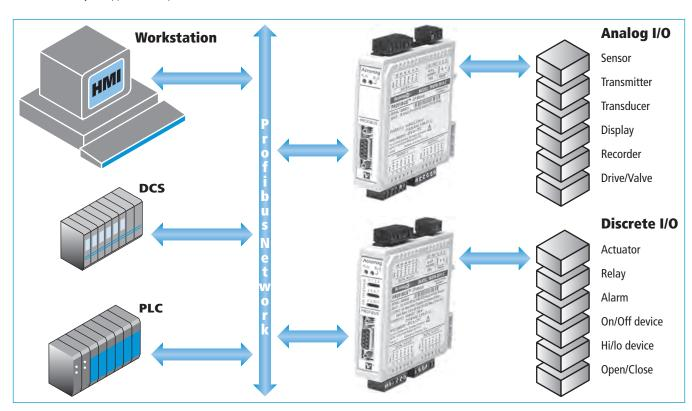
Self-diagnostics and sophisticated watchdog timers simplify maintenance and troubleshooting. The watchdog timer invokes a failsafe condition if host communication is lost. For further security, a second watchdog monitors the microcontroller for failed operations or a "lock-up" condition and automatically resets the unit.

Ready to ship within 24-hours from stock. Backed by a 2-year warranty.

Special Features

- Direct Network Interface:
 Each module has a built-in microcontroller for communication. No bus coupler required.
- RS485/ProfiBus Network Communication: Highly immune to noise and operates over long distances
- Industry Standard ASIC: Siemens SPC3 intelligent ASIC to talk ProfiBus
- High-Speed Data Rates: Half-duplex RS485 with rates up to 12M baud
- Auto-Baud Rate Detection: Baud rate is set automatically
- Fully Isolated:

 I/O, network, and power circuits isolated from each other for safety and noise immunity
- Nonvolatile Reprogrammable Memory:
 Allows the functionality of this device to be reliably reprogrammed thousands of times
- Self-Diagnostics & Watchdog Timers:
 Self-test simplifies maintenance. Profibus has defined failsafe mode for lost communication.







Discrete I/O

These modules monitor discrete levels of various devices and/or provide on/off control capabilities depending on the model selected. Each module has up to twelve channels to save space and minimize costs. Models are available with inputor output-only, or bidirectional I/O configurations.

Inputs

■ Active-low inputs, 0 to 35V DC

Outputs

■ Sinking outputs, 0 to 35V DC, up to 500mA

Functions

- Monitor discrete state or level
- Control on/off, high/low, open/close switching
- Activate audible or visual alarms

Analog Input

These units monitor a wide variety of industrial machinery and equipment. They accept direct sensor inputs or DC process control signals from transducers, transmitters, and other instruments.

Inputs

- DC current
- Thermocouple
- DC voltage
- RTD/resistance
- DC millivolts
- AC current

Functions

- Measure process variables
- Monitor machinery and industrial devices
- Acquire data from non-networked instruments

Analog Output

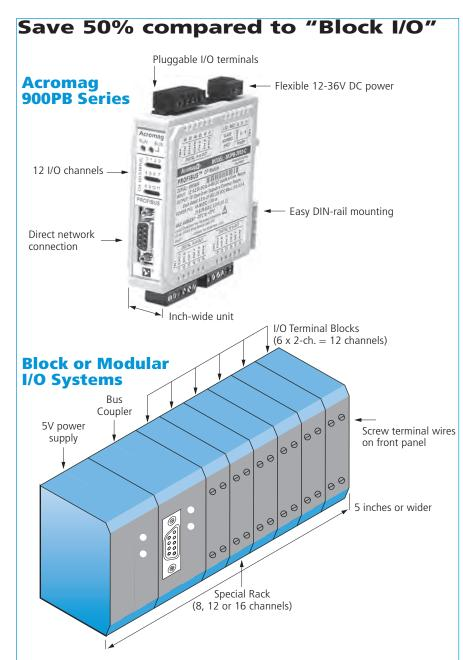
Analog output modules are ideal for controlling a wide variety of industrial equipment. The host defines the output of voltage or current signals to control speed, flow, temperature, frequency, level, force, torque, intensity, and many other physical properties.

Outputs

- DC voltage
- DC current

Functions

- Write data to local displays or recorders
- Control drives, valves, and positioners



| Acromag 900PB Series I/O Block and Modular I/O Sys | |
|--|---|
| Stand-alone I/O modules are very economical. | Block I/O systems have high start-up costs. |
| ■ Direct connection to network | ■ Expensive bus coupler required |
| ■ Up to 12 channels on one module | ■ Plug-in I/O modules or terminal blocks required |
| One inch wide for twelve channels | ■ Five inches wide or more for twelve channels |
| ■ Flexible 12-36V DC power requirement | ■ May require special 5V power supply |
| ■ Pluggable terminal blocks on top and bottom | ■ Fixed wiring terminals on front of unit |





Easy to Use

Profibus-DP networks offer several advantages. They are proven, fast (up to 12Mbps without fiber optic cable), deterministic, and ideal for transmitting analog or discrete data. I/O devices are also easy to install and maintain. More than 1000 organizations worldwide, plus the Profibus Trade Organization (PTO), help nurture a growing user base, introduce new products, and provide technical support for this network technology.

Network devices, including Acromag's 900PB I/O modules, are easily installed and configured using network management software typically provided by the supplier of the host or master controller. The startup process is shown below.

Step 1: Set the slave address

Using two rotary switches, as shown, set the slave address between 0 and 125 (00 to 7D Hex). The factory default setting is 126 (7EH) which allows programming via the network. Once the address is set, the module may be physically connected to the network or master.

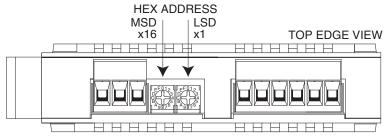
Step 2: Add the I/O module to the network database

Each I/O module, like all slave devices, is defined by a unique software file (*.gsd file). The GSD file for each module is installed (or imported) into a network database for identification by the network management software.

Acromag GSD files are supplied at no-charge with each module. They are also available for download on the Acromag website or from the PTO at www.profibus.com.

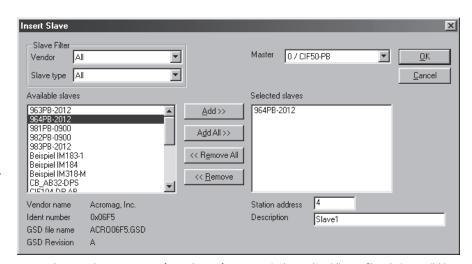
Step 3: Configure the module

Using the network management software, you configure each device as desired (address, ranges, sensor break detection, failure modes, etc.). When finished, the software will download the configuration to the master controller for communication.

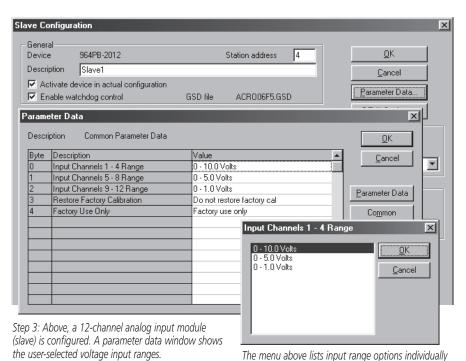


Set switches to a valid slave address from 0 to 125 (00H to 7DH)

Step 1: Rotate the switches on top of each 900PB module to set the desired network address.



Step 2: The network management software (SyCon from Lantronix shown above) lists Profibus devices available for configuration after their GSD files are copied to the software's directory using Windows Explorer.



selectable for each 4-channel group.







961PB, 962PB Analog Input:

6-Channel Differential Input: DC Current or DC Voltage Signals

Models

961PB: 6 DC current input channels **962PB**: 6 DC voltage input channels

Description

These modules provide an isolated Profibus-DP network interface for six analog input channels. Differential inputs eliminate ground loops and thus the need for isolators in many applications. Multi-range inputs accept signals from a variety of sensor and devices. High-resolution, low noise, A/D converters deliver high accuracy and reliability.

Input Ranges

DC Current (user-selectable ranges)
0 to 1mA, 0 to 11mA, 0 to 20mA, 4 to 20mA
0 to 20 amps AC (with optional AC sensor)

<u>DC Voltage (user-selectable ranges)</u> ±78mV to ±10V DC (eight range options)

Network Communication

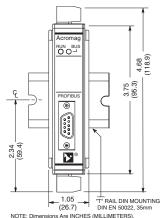
Profibus-DP, RS-485 network up to 12Mbaud

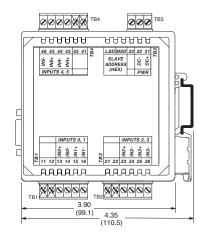
Power Requirement

12 to 36V DC supply required

Approvals

Profibus PNO certified. CE marked. UL, cUL listed. Class I; Division 2; Groups A, B, C, D.





Special Features

- Standard Profibus-DP network communication with industry-standard ASIC (Siemens SPC3)
- 6-input stand-alone module is very economical
- Differential inputs eliminate ground loops
- Universal inputs support a variety of sensors
- High-resolution 16-bit Σ – Δ A/D converters ensure precise, high accuracy measurements
- Compact packaging with pluggable terminals saves space and simplifies wiring
- Wide operational temperature range permits installation in extreme environments

Performance

■ General Specifications

See Page 47 for communication and other specs.

■ Input

Configuration

Input ranges are selectable for a 3-channel group.

Accuracy

Better than ±0.05% of span for nominal input ranges.

Analog to Digital Converter (A/D)

16-bit Σ – Δ converter.

Resolution

0.005% or 1 part in 20000.

Noise Rejection

Normal Mode: Better than 40dB @ 60Hz. Common Mode: Better than 140dB @ 60Hz.

Input Filter Bandwidth

-3dB at 3Hz, typical.

DC Current Input impedance 24.9 ohms.

DC Voltage Input impedance Greater than 110.5K ohms.

■ Environmental

Ambient Temperature

Operating: -25 to 70°C (-13 to 158°F). Storage: -40 to 85°C (-40 to 185°F).

Relative Humidity

5 to 95%, non-condensing.

Isolation

1500V AC for 60 seconds or 250V AC continuous. 3-way isolation between I/O, network, and power.

Ordering Info

Models

961PB-2006

DC current input module, 6 differential channels 962PB-2006

DC voltage input module, 6 differential channels NOTE: Modules include GSD files on CD-ROM.

Accessories (see Page 48)

5020-350

AC current sensor. Used with 961PB DC current input models. One sensor per channel is required. See page 205.

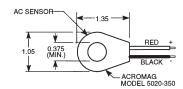
PS5R-D24

Power supply (24V DC, 2.1A). See Power Supplies on Page 199.

TBK-B03

Optional terminal block kit, barrier strip style, 4 pcs.

TBK-S03









963/964PB Analog Input:

12-Channel Single-Ended Input: DC Current or DC Voltage Signals

Models

963PB: 12 DC current input channels **964PB**: 12 DC voltage input channels

Description

These modules provide an isolated Profibus-DP network interface for twelve analog input channels. Compact design saves space and lowers system costs. Multi-range inputs accept signals from a variety of sensors and devices. High-resolution, low noise, A/D converters deliver high accuracy and reliability.

Input Ranges

DC Current (user-selectable ranges)
0 to 1mA, 0 to 11mA, 0 to 20mA, 4 to 20mA
0 to 20 amps AC (with optional AC sensor)

DC Voltage (user-selectable ranges) ±1V, ±5V, or ±10V DC

Network Communication

Profibus-DP, RS-485 network up to 12Mbaud

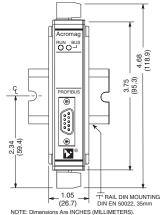
Power Requirement

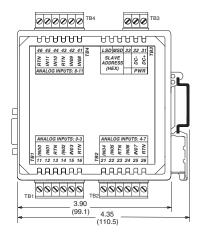
12 to 36V DC supply required

Approvals

Profibus PNO certified. CE marked. UL, cUL listed. Class I; Division 2; Groups A, B, C, D.







Special Features

- Standard Profibus-DP network communication with industry-standard ASIC (Siemens SPC3)
- 12-input module has very low cost per channel
- Universal DC inputs support a wide variety of industrial sensors and signals
- High-resolution 16-bit Σ – Δ A/D converters ensure precise, high accuracy measurements
- Compact packaging with pluggable terminals saves space and simplifies wiring
- Wide operational temperature range permits installation in extreme environments

Performance

■ General Specifications

See Page 47 for communication and other specs.

■ Input

Configuration

Input ranges are selectable on each terminal block for a group of four input channels (4-channel basis).

Accuracy

Better than ±0.05% of span for nominal input ranges.

Analog to Digital Converter (A/D)

16-bit Σ – Δ converter.

Resolution

0.005% or 1 part in 20000, typical.

Noise Rejection

Normal Mode: Better than 40dB @ 60Hz. Common Mode: Better than 140dB @ 60Hz.

Input Filter Bandwidth

-3dB at 3Hz, typical.

DC Current Input impedance

49.9 ohms.

DC Voltage Input impedance Greater than 110.5K ohms.

■ Environmental

Ambient Temperature

Operating: -25 to 70°C (-13 to 158°F). Storage: -40 to 85°C (-40 to 185°F).

Relative Humidity

5 to 95%, non-condensing

Isolation

1500V AC for 60 seconds or 250V AC continuous. 3-way isolation between I/O, network, and power. Inputs share a common.

Ordering Info

Models

963PB-2012

DC current input module, 12 single-ended channels 964PB-2012

DC voltage input module, 12 single-ended channels NOTE: Modules include GSD files on CD-ROM.

Accessories

5020-350

AC current sensor. Used with 963PB DC current input models. One sensor per channel is required. See page 205.

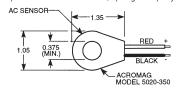
PS5R-D24

Power supply (24V DC, 2.1A). See Power Supplies on Page 199.

TBK-B03

Optional terminal block kit, barrier strip style, 4 pcs.

TBK-S03







965PB Analog Input:

4 or 6-Channel Input: Thermocouple or Millivolt Signals

Description

These modules provide an isolated Profibus-DP network interface for up to six input channels. Differential inputs eliminate ground noise and each terminal block includes a cold junction compensation (CJC) sensor for more precise temperature measurements. Multi-range inputs accept signals from a variety of sensors and devices. High-resolution, low noise, A/D converters deliver high accuracy and reliability.

Input Ranges

<u>Thermocouple (user-selectable type)</u>
Type J, K, T, R, S, E, B, or N

DC Millivolts (user-selectable range) ±100mV or ±1V DC

Network Communication

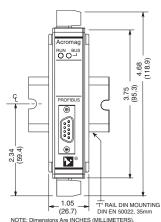
Profibus-DP, RS-485 network up to 12Mbaud

Power Requirement

12 to 36V DC supply required

Approvals

Profibus PNO certified. CE marked. UL, cUL listed. Class I; Division 2; Groups A, B, C, D.



| TB3 | TB4 | TB4 | TB4 | TB5 | TB5

Special Features

- Standard Profibus-DP network communication with industry-standard ASIC (Siemens SPC3)
- 6-input stand-alone module is very economical
- Universal inputs support a variety of sensors
- Built-in CJC sensor on each terminal block produces more precise temperature measurements
- Thermocouple break detection (upscale or downscale) identifies sensor wiring failures
- High-resolution 16-bit Σ – Δ A/D converters ensure precise, high accuracy measurements
- Compact packaging with pluggable terminals saves space and simplifies wiring
- Wide operational temperature range permits installation in extreme environments

Performance

■ General Specifications

See Page 47 for communication and other specs.

■ Input

Configuration

Input ranges are selectable for a 3-channel group.

Accuracy

| <u>Input</u> | <u>Input Range</u> | Accuracy (typical |
|--------------|--------------------|-------------------|
| Type J | -210 to 760°C | ±0.5°C |
| Type K | -200 to 1372°C | ±0.5°C |
| Type T | -260 to 400°C | ±0.5°C |
| Type R | -50 to 1768°C | ±1.0°C |
| Type S | -50 to 1768°C | ±1.0°C |
| Type E | -200 to 1000°C | ±0.5°C |
| Type B | 260 to 1820°C | ±1.0°C |
| Type N | -230 to -170°C | ±1.0°C |
| Type N | -170 to 1300°C | ±0.5°C |
| Voltage | ±100mV or ±1V DC | ±0.1% of span |

Cold Junction Compensation (CJC) Accuracy ±0.5°C.

Thermocouple Break Detection

Upscale or downscale selection applies to all channels.

Analog to Digital Converter (A/D)

16-bit Σ – Δ converter.

Noise Rejection

Normal Mode: Better than 40dB @ 60Hz. Common Mode: Better than 140dB @ 60Hz.

Input Filter Bandwidth

-3dB at 3Hz, typical.

■ Environmental

Ambient Temperature

Operating: -25 to 70°C (-13 to 158°F). Storage: -40 to 85°C (-40 to 185°F).

Relative Humidity

5 to 95%, non-condensing.

Isolation

1500V AC for 60 seconds or 250V AC continuous. 3-way isolation between I/O, network, and power.

Ordering Info

Models

965PB-2004

4-channel thermocouple/millivolt input module

965PB-2006

6-channel thermocouple/millivolt input module NOTE: Modules include GSD files on CD-ROM.

Accessories (see Page 48)

S5R-D24

Power supply (24V DC, 2.1A). See Power Supplies on Page 199.



3USWOrks 900PB Series





966PB Analog Input:

4 or 6-Channel Input: RTD or Resistance Signals

Description

These modules provide an isolated Profibus-DP network interface for up to six input channels. Multi-range inputs accept signals from a variety of sensors and devices. High-resolution, low noise, A/D converters deliver high accuracy and reliability. 3-way isolation further improves the system performance.

Input Ranges

RTD (user-selectable type)
2-wire and 3-wire RTDs are supported.
Platinum 100 ohm (alpha = 1.3850 or 1.3911)
Nickel 120 ohm
Copper 10 ohm

Resistance 0 to 500 ohms

Network Communication

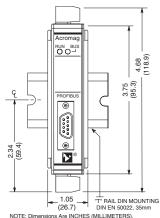
Profibus-DP, RS-485 network up to 12Mbaud

Power Requirement

12 to 36V DC supply required

Approvals

Profibus PNO certified. CE marked. UL, cUL listed. Class I; Division 2; Groups A, B, C, D.



Special Features

- Standard Profibus-DP network communication with industry-standard ASIC (Siemens SPC3)
- 6-input stand-alone module has much lower start-up cost than multi-piece block I/O systems
- Versatile RTD or ohmic inputs support a wide variety of industrial sensors and devices
- RTD break detection (upscale or downscale) identifies sensor wiring failures
- High-resolution 16-bit Σ – Δ A/D converters ensure precise, high accuracy measurements
- Compact packaging with pluggable terminals saves space and simplifies wiring
- Wide operational temperature range permits installation in extreme environments

Performance

■ General Specifications

See Page 47 for communication and other specs.

■ Input

Configuration

Input ranges are selectable for a 3-channel group.

Accuracy

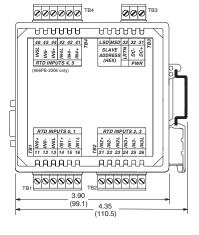
| <u>Input Type</u> | Input Range | Accuracy (typical) |
|-------------------|---------------|--------------------|
| Pt 100 ohm | -200 to 850°C | ±0.25°C |
| Ni 120 ohm | -80 to 320°C | ±0.25°C |
| Cu 10 ohm | -200 to 260°C | ±1.25°C |
| Resistance | 0 to 500 ohms | ±0.05 ohms |
| | | |

RTD Break Detection

Upscale or downscale selection applies to all channels.

Analog to Digital Converter (A/D)

16-bit Σ – Δ converter.



Noise Rejection

Normal Mode: Better than 40dB @ 60Hz. Common Mode: Better than 130dB @ 60Hz.

Input Filter Bandwidth

-3dB at 3Hz, typical.

Excitation Current

1mA DC typical, all RTD types.

■ Environmental

Ambient Temperature

Operating: -25 to 70°C (-13 to 158°F). Storage: -40 to 85°C (-40 to 185°F).

Relative Humidity

5 to 95%, non-condensing

Isolation

1500V AC for 60 seconds or 250V AC continuous. 3-way isolation between I/O, network, and power. Inputs share a common.

Ordering Info

Models

966PB-2004

4-channel RTD/resistance input module

966PB-2006

6-channel RTD/resistance input module NOTE: Modules include GSD files on CD-ROM.

Accessories (see Page 48)

PS5R-D24

Power supply (24V DC, 2.1A). See Power Supplies on Page 199.

TBK-B03

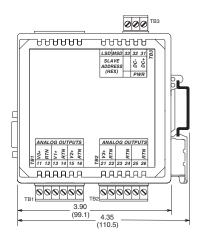
Optional terminal block kit, barrier strip style, 4 pcs.







Acromag RNN BUS PROFIBUS PROFI



972/973PB Analog Output:

4 or 6-Channel Output: DC Current or DC Voltage Signals

Models

972PB: DC current output channels **973PB**: DC voltage output channels

Description

These modules provide up to six channels of analog output. Multi-range outputs support a wide variety of industrial devices. They can drive displays and recorders, control drives, or send analog signals to other systems. High-resolution, low noise, D/A converters deliver high accuracy and reliability. 3-way isolation further improves system performance.

Output Ranges

DC Current (user-selectable ranges)
0 to 1mA, 0 to 20mA, or 4 to 20mA

DC Voltage (user-selectable ranges) 0 to 1V, 0 to 5V, or 0 to 10V DC

Network Communication

Profibus-DP, RS-485 network up to 12Mbaud

Power Requirement

16 to 36V DC supply required

Approvals

Profibus PNO certified. CE marked. UL, cUL listed. Class I; Division 2; Groups A, B, C, D.

Special Features

- Standard Profibus-DP network communication with industry-standard ASIC (Siemens SPC3)
- 6-input stand-alone module has much lower start-up cost than multi-piece block I/O systems
- Universal DC outputs support a wide variety of signals and industrial devices
- Three selectable failsafe modes (0%, last-state, or pre-defined) help prevent unsafe conditions
- Compact packaging with pluggable terminals saves space and simplifies wiring
- Wide operational temperature range permits installation in extreme environments

Performance

■ General Specifications

See Page 47 for communication and other specs.

Configuration

Output ranges are selectable on a channel to channel basis.

■ Output

Accuracy

Better than ±0.1% of span, typical. 1.6% for 0 to 1mA range. 0.8% for 0 to 1V range.

Digital to Analog Converter (D/A) 12-bit converter.

Current Output Compliance 12V minimum, 13V typical.

Current Output Load Resistance Range 0 to 625 ohms, typical.

Voltage Output Source Current 0 to 10mA DC, maximum.

■ Environmental

Ambient Temperature

Operating:

972PB-200x models -25 to 60°C (-13 to 158°F). 973PB-200x models: -25 to 70°C (-13 to 140°F). Storage: -40 to 85°C (-40 to 185°F).

Relative Humidity

5 to 95%, non-condensing.

Isolation

1500V AC for 60 seconds or 250V AC continuous. 3-way isolation between I/O, network, and power. Outputs share a common.

Ordering Info

Models

972PB-2004

DC current output module, 4 channels 972PB-2006

DC current output module, 6 channels

973PB-2004

DC voltage output module, 4 channels

973PB-2006

DC voltage output module, 6 channels NOTE: Modules include GSD files on CD-ROM.

Accessories (see Page 48) PSSR-D24

Power supply (24V DC, 2.1A). See Power Supplies on Page 199.

TBK-B03

Optional terminal block kit, barrier strip style, 4 pcs.

LBK-2U3







981/982/983PB Discrete I/O:

12-Channel I/O: Active-Low Inputs, Sinking Outputs (Low-Side Switching)

Models

981PB: 12 input channels 982PB: 12 output channels 983PB: 12 input/output channels

Description

These modules provide an isolated Profibus-DP network interface for twelve discrete input and/or output channels. The outputs provide direct on/off, high/low, or open/close control of industrial devices. The inputs sense the status of motors, pumps, valves and other equipment. The 983PB model with tandem I/O provides output level control and status verification in one unit.

Input Range

0 to 35V DC

Output Range

0 to 35V DC

Network Communication

Profibus-DP, RS-485 network up to 12Mbaud

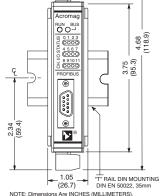
Power Requirement

12 to 36V DC supply required

Approvals

Profibus PNO certified. CE marked. UL, cUL listed. Class I; Division 2; Groups A, B, C, D.





Special Features

- Standard Profibus-DP network communication with industry-standard ASIC (Siemens SPC3)
- 12-channel stand-alone module has far lower start-up cost than multi-piece block I/O systems
- 0-35V DC solid-state logic interface can monitor or control a wide variety of devices
- Bidirectional I/O models facilitate loopback monitoring of the output state
- Socketed SIP resistors provide input and output
 5.6K ohm pull-ups to the excitation supply
- Three selectable failsafe modes (off, last-state, or pre-defined) help prevent unsafe conditions
- Compact packaging with pluggable terminals saves space and simplifies wiring
- Wide operational temperature range permits installation in extreme environments

Performance

■ General Specifications

See Page 47 for communication and other specs.

■ Input (981 & 983 models)

Input Type

Twelve active-low, buffered inputs, with a common connection. Built-in 5.6K ohm pullups to excitation terminal socketed for 4-channel groups.

Input Signal Voltage Range

0 to 35V DC, maximum.

Input Impedance

100K ohms, typical.

Input Signal Threshold

TTL compatible with 100mV of hysteresis, typical.

■ Output (982 & 983 models)

Output Type

12 independent, open-drain, DMOS MOSFET switches.

Output Voltage Range

0 to 35V DC max. (0 to 500mA/channel continuous).

Output ON Resistance

0.28 ohms maximum.

■ Environmental

Ambient Temperature

Operating: -25 to 70°C (-13 to 158F). Storage: -40 to 85°C (-40 to 185°F).

Relative Humidity

5 to 95%, non-condensing

Isolation

1500V AC for 60 seconds or 250V AC continuous. 3-way isolation between I/O, network, and power.

Ordering Information

Models

981PB-2012

Discrete input module, 12 channels

982PB-2012

Discrete output module, 12 channels

983PB-2012

Discrete input/output module, 12 channels NOTE: Modules include GSD files on CD-ROM.

Accessories (see Page 48) PSSR-D24

Power supply (24V DC, 2.1A). See Power Supplies on Page 199.

TBK-B0

Optional terminal block kit, barrier strip style, 4 pcs.

TBK-S0



General Operation and Performance Specifications

The following specifications are common to all 900PB Series I/O modules.

■ Communication

Interface Standard

Isolated, 3-wire RS-485 multi-drop, half-duplex, asynchronous.

Command/Response Protocol

Standard ProfiBus DP (Master/Slave) protocol per European Norm EN50170.

Baud Rate

Supports rates of 9600, 19.2K, 44.45K, 93.75K, 187.5K, 500K, 1.5M, and 12M bits per second, auto-detected.

Communication Distance

Up to 1200 meters without a repeater using Type A wire (<30pF/m).

1200m @ 115Kbps or less

1000m @ 187.5Kbps

400m @ 500Kbps

200m @ 1.5Mbps

100m @ 12Mbps

Address

Set via two rotary hexadecimal switches or via the Set Slave Address command. Valid setting is 0-125. Address 126 (7EH) is factory default address.

Maximum Message Size

Up to 32 bytes recommended, extendable up to 244 bytes of data/node/message, plus 11 bytes of overhead (data frame).

Network Capacity

Multi-drop up to 31 modules, plus a host, without a repeater. Up to 125 modules plus a host if four repeaters are used (one for every 31 nodes).

■ Environmental

Isolation

I/O channel, power, and network circuits are isolated from each other for common-mode voltages up to 250VAC, or 354V DC off DC power ground, on a continuous basis (will withstand 1500VAC dielectric strength test for one minute without breakdown). Complies with test requirements of ANSI/ISA-82.01-1988 for voltage rating specified.

■ Electromagnetic Compatibility (EMC)

Immunity per European Norm EN50082-1. Emissions per European Norm EN50081-1.

Electrostatic Discharge (ESD) Immunity
Per EN61000-4-2.

Radiated Field Immunity (RFI)

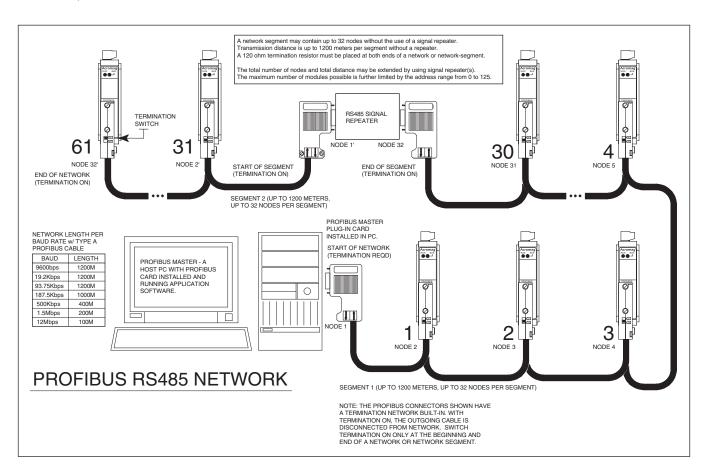
Per EN61000-4-3 and ENV50204.

Electrical Fast Transient Immunity (EFT)
Per EN61000-4-4.

Conducted RF Immunity (CRFI) Per EN61000-4-6.

Surge Immunity Per EN61000-4-5.

Radiated Frequency Emissions
Per EN55022 Class B.







Accessories

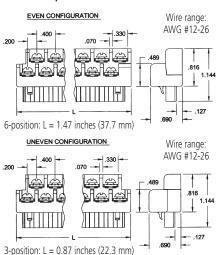


Barrier strip (left) and spring clamp (right).

Ordering Information

See individual I/O modules for compatibility.

Barrier Strip Terminal Blocks



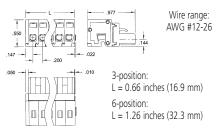
TBK-B01 Terminal block kit, two 6-position pieces

TBK-B02 Terminal block kit. four 6-position pieces

TBK-B03

Terminal block kit, one 3-position and three 6-position pieces

Spring Clamp Terminal Blocks




TBK-S01 Terminal block kit, two 6-position pieces

TBK-S02 Terminal block kit, four 6-position pieces

TBK-S03

Terminal block kit, one 3-position and three 6-position pieces

Mounting Hardware



(P) ... TUV SCON . 50 W. LADI T

CE

C UL US

TÜV

Power Supplies

DIN-Rail Mounting

For your convenience, Acromag offers several mounting accessories to simplify your system installation. Our 19" rack-mount kit provides a clean solution for mounting your I/O modules and a power supply. Or you can buy precut DIN rail strips for mounting on any flat surface.

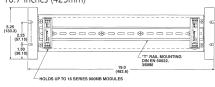
Ordering Information

20RM-16-DIN

19" rack-mount kit with DIN rail.

DIN RAIL 3.0 DIN RAIL 16.7

DIN rail strip, Type T, 3 inches (75mm) or 16.7 inches (425mm)





50W Supply

Input Power Requirement 85 to 264V AC or 105 to 370V DC

Output

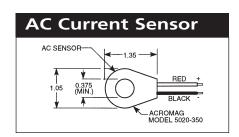
24V DC, 2.1A (50W)

Ordering Information

PS5R-D24

Universal 50W power supply

See Power Supplies on Page 199 for other models and more information.



Ordering Information

AC current sensor (See page 205)

