


Product Datasheet - Technical Specifications



More information in our Web-Shop at **www.meilhaus.com** and in our download section.

Your contact

Technical and commercial sales, price information, quotations, demo/test equipment, consulting:

Tel.: +49 - 81 41 - 52 71-0

FAX: +49 - 81 41 - 52 71-129

E-Mail: sales@meilhaus.com

Downloads:

www.meilhaus.com/en/infos/download.htm

Meilhaus Electronic GmbH | Am Sonnenlicht 2 82239 Alling/Germany

 Tel.
 +49 - 81 41 - 52 71-0

 Fax
 +49 - 81 41 - 52 71-129

 E-Mail
 sales@meilhaus.com

Mentioned company and product names may be registered trademarks of the respective companies. Prices in Euro plus VAT. Errors and omissions excepted.

© Meilhaus Electronic.



iLog Thermistor Data Logger

Specifications



OVERVIEW

The iLog Thermistor Data Logger is low cost, high accuracy, battery powered, standalone external thermistor data logger. The logger records up to 4 mega-byte of data and stores them in non-volatile flash memory for later retrieval.

It accepts nearly any kind of thermistors that have the resistance value above 1K at 25C.

Its aluminum enclosure makes it excellent in the harshest industrial environment. Plug & Play USB port and versatile custom equation simplify communications and engineering unit conversion.

16-bit ADC makes it well suited for science and laboratory applications where precise and accurate measurements are critical.

Simply plug the logger to computer's USB port, and the software automatically recognizes it and handles the configuration, downloading, graph viewing and more...

FEATURES

High Data Resolution:

The 16-bit analog-to-digital converter meets most high-resolution requirements.

Large Memory Size:

The 4-Mega-Byte Memory stores years of measurements.


Free Upgrade of Software:

Both firmware and PC software are free for upgrade by couple of mouse clicks, keeping the logger and software always up-to-date with new features and bug fixes.

Multiple Communication Ports:

The iLog data loggers can be accessed via USB, Serial Port, MODEM, or Ethernet connections with auto baud rate of up to 115 kbps.

Its on-board TTL serial port and USB interfaces meet most communication requirements.



12-Year Battery Life:

The internal lithium battery provides over 12 years of instantaneous logging operation when sampling at an interval of one minute.

Fast Sampling Mode:

The iLog data loggers can log data with the sampling interval as fast as 20 milliseconds, replacing data acquisition devices.

Alarm and Excitation Output:

The iLog data logger notifies the alarm condition over alarm terminal strips or communication lines. (USB, Serial Port, MODEM)

Excitation control turns on the power of external transmitter/transducer only when the logger is sampling.



Rugged Physical Design:

The rugged aluminum enclosure makes the iLog data loggers perfect in the harshest industrial environment.



SITEVIEW SOFTWARE FEATURES

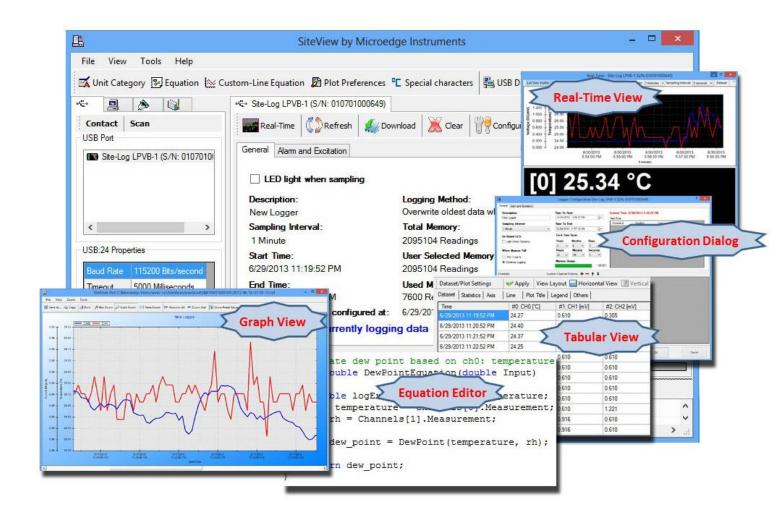
SiteView is a Windows-based application which works with iLog Series data loggers for downloading, configuration, data analyzing and plotting.

Its user-friendly graphic interface plus powerful functionalities fit both novice and advanced users.

Besides basic data logger configuration, downloading, SiteView includes other powerful features like:

❖ Multiple Communications Interfaces: USB, Serial Port, Ethernet...

- Custom Equation Editor with C# language meet any complicated measurement requirements
- ❖ Multiple Data Views and Custom Formatting of Axis, Line, Annotation & Comments.
- ❖ Real-Time Chart View/Recording and User Calibration
- ❖ Export to CSV, TEXT, BMP, JPG, TIF, PNG, GIF file format.



SPECIFICATIONS

Product Identification			
Product Name	iLog Thermistor Data Logger		
Model	iTH-10		
Inputs			
Connections	Pluggable terminal block current input, alarm and excitation		
	control outputs.		
Channels	One on-board thermistor temperature (-40°C ~ 70°C, -40°F ~		
	158°F).		
	One external channel for thermistor sensor		
Resolution	0.0018%		
Accuracy	Internal thermistor channel: $\pm 0.2^{\circ}\text{C}(0^{\circ}\text{C} \sim 70^{\circ}\text{C}, 32^{\circ}\text{F} \sim 158^{\circ}\text{F})$		
	External thermistor channels:		
	\pm 0.2% FSR @ 25°C		
Alarms			
Channel Alarms	Two editable alarm thresholds per channel.		
Alarm Outputs	ALARM1 & A2/EXT terminal strips can be configured as alarm		
_	outputs.		
	Alarm-On: MOSFET(N-Channel) switch on.		
	Alarm-Off: MOSFET(N-Channel) switch off.		
	Max Power: 200mA @ 24VDC.		
	With purchase of SiteView software, the Site-Log can report alarm		
	status to host PC via USB, Modem or Ethernet Device Server.		
Alarm-On Delay:	Programmable 0 - 10 minutes delay with 1-minute increments.		
Alarm Indicator	On-board LED lights in red when in alarm condition.		
On-board Memory			
Capacity	4 Mega bytes (2 Mega measurements).		
Data Retention	Over 20 years.		
Sampling & Logging	Lee we de la company de la com		
Sampling Interval	20 milliseconds to 12 hours user selectable.		
Logging Mode	Stop recording or FIFO when memory is full.		
Logging Activation	Programmable instant, start delay or field push-button activation.		
Communications			
Interface	USB(USB cable included).		
	AUX(RJ11) for direct TTL level communications.		
	With purchase of Site USB DeviceServer, the Site-Log logger can		
D 1D (be connected to Ethernet for remote access.		
Baud Rate	AUX ports		
Battery	AUX ports.		
Power	Built-in 3.6V Lithium Battery.		
Life Cycle	12 years based on 1 minute sampling interval		
Software	12 Jeans sused on 1 minute sumpling merval		
Site View (Sold Separately)	Configuration, downloading, plotting, real-time view, custom		
Site view (Sold Separately)	calibration and custom equation.		
	1		

a c	G
Software Requirements	Computer with 1.0 GHz or faster processor
	256 MB Memory or higher
	1.0 GB of available hard-drive space or higher
	Windows XP with SP2 or later, Vista, Window 7
	At least one USB port or one COM port
Physical	
Material	Aluminum enclosure.
Dimension	88 X 64.2 X 24 mm (3.46 X 2.53 X 0.95 inches)
Weight	200g.
Mounting	Probe/Wall-mount holes for hanging/mounting.
Others	
LED Indicator	Tri-Color LED: (can be disabled for power saving)
	Normal Sampling: green when sampling
	Alarm: red when sampling
	Low Battery: amber when sampling.
Excitation Control	A2/EXT terminal strip can be configured as excitation control
	output for driving the power of connected devices.
	Warm-up delay Interval settings: 10 to 240 seconds with 10-
	second increments.
Operating Environment	$-40 \sim +70$ °C (-40 °F ~ 158 °F), 0 \sim 95%RH non-condensing.
Clock Accuracy	± 1 minute per month.
Approvals	CE, FCC

LOGGING CAPACITY TABLE

Sampling Interval	Logging Capacity	Sampling Interval	Logging Capacity
1 minute	727 days	1 second	12 days
10 seconds	121 days	100 ms	28 hours

ORDERING INFORMATION

Model	Description
iTH-10	iLog Thermistor Data Logger