

Product Datasheet - Technical Specifications



More information in our Web-Shop at > www.meilhaus.com and in our download section.

Your contact

Technical and commercial sales, price information, quotations, demo/test equipment, consulting:

Tel.:	+49 - 81 41 - 52 71-0		
FAX:	+49 - 81 41 - 52 71-129		
E-Mail: sales@meilhaus.com			
Downloads:			

www.meilhaus.com/en/infos/download.htm

Meilhaus Electronic GmbHTel.Am Sonnenlicht 2Fax82239 Alling/GermanyE-Mat

 Tel.
 +49 - 81 41 - 52 71-0

 Fax
 +49 - 81 41 - 52 71-129

 E-Mail
 sales@meilhaus.com

Mentioned company and product names may be registered trademarks of the respective companies. Prices in Euro plus VAT. Errors and omissions excepted. © Meilhaus Electronic.

www.meilhaus.de

SCM5B38

Strain Gage Input Modules, Wide Bandwidth

Description

Each SCM5B38 Strain Gage input module provides a single channel of strain gage input which is filtered, isolated, amplified, and converted to a high-level analog voltage output (Figure 1). This voltage output is logic switch controlled, which allows these modules to share a common analog bus without the requirement of external multiplexers.

The SCM5B modules are designed with a completely isolated computer side circuit which can be floated to \pm 50V from Power Common, pin 16. This complete isolation means that no connection is required between I/O Common and Power Common for proper operation of the output switch. If desired, the output switch can be turned on continuously by simply connecting pin 22, the Read- Enable pin, to I/O Common, pin 19.

The SCM5B38 can interface to full-bridge or half-bridge transducers with a nominal resistance of 100 Ω to 10k Ω . A matched pair of bridge-completion resistors (to ±1mV at +10V excitation) allows use of low cost half-bridge or quarter-bridge transducers (Figures 2, 3, 4). The 10kHz bandwidth allows measurement of high speed processes such as vibration analysis.

Strain gage excitation is provided from the module by a very stable 10V or 3.333V source. The excitation supply is fully isolated, allowing the amplifier inputs to operate over the full range of the excitation voltage. This feature offers significant flexibility in real world applications. Full scale sensitivities of 2mV/V, 3mV/V or 10mV/V are offered as standard. With 10V excitation, this results in $\pm 20mV$, $\pm 30mV$ or $\pm 100mV$ full scale input range producing $\pm 5V$ full scale output.

The input signal is processed through a wide bandwidth pre-amplifier on the field side of the isolation barrier. After amplification, the input signal is chopped by a proprietary chopper circuit. Isolation is provided by transformer coupling, again using a proprietary technique to suppress

Features

- Interfaces to 100Ω Thru $10k\Omega$, Full-Bridge, Half-Bridge, or Quarter-Bridge Strain Gages
- High-Level Voltage Output
- 1500Vrms Transformer Isolation
- ANSI/IEEE C37.90.1 Transient Protection
- Input Protected to 240VAC Continuous
- Fully Isolated Excitation Supply
- 100dB CMR
- 10kHz Signal Bandwidth
- ±0.03% Accuracy
- ±0.01% Linearity
- ±1µV/°C Drift
- CSA C/US Certified
- CE and ATEX Compliant
- Mix and Match SCM5B Types on Backpanel

transmission of common mode spikes or surges. The module is powered from +5VDC, $\pm 5\%$

Special input circuits on the SCM5B38 module provide protection of the signal inputs and the isolated excitation supply up to 240VAC.

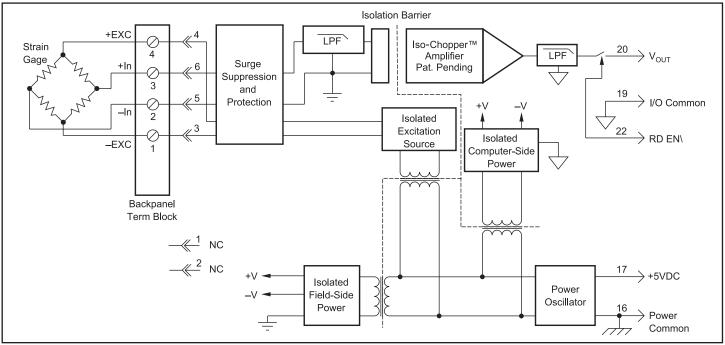


Figure 1: SCM5B38 Blok Diagram



SCM5B

Specifications Typical* at T₄ = +25°C and +5VDC power

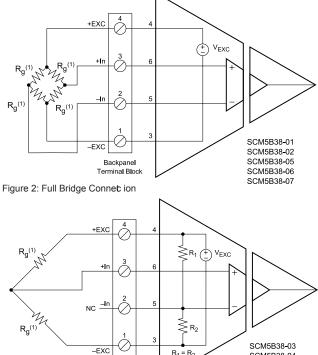
Specifications Typical* at T _A = +25°C and +5VDC power				
Module	Full Bridge SCM5B38-01,-02,-05,-06,-07	Half Bridge SCM5B38-03,-04		
Input Range Input Bias Current Input Resistance	±10mV to ±100mV ±0.3nA	*		
Normal	50MΩ	*		
Power Off Overload	40kΩ 40kΩ	*		
Signal Input Protection Continuous Transient	240Vrms max ANSI/IEEE C37.90.1	* * *		
Excitation Output (-02, -04, -05, -07) Load Resistance	+10V ±3mV 300Ω to 10kΩ	*		
Excitation Output (-01, -03, -06) Load Resistance	+3.333V ±2mV 100Ω to 10kΩ	*		
Excitation Load Regulation Excitation Stability	±5ppm/mA ±15ppm/°C	*		
Half Bridge Voltage Level (-04)	ŇA	+5V ±1mV		
Half Bridge Voltage Level (-03) Isolated Excitation Protection	NA	+1.667V ±1mV		
Continuous Transient	240Vrms max ANSI/IEEE C37.90.1	*		
CMV, Input to Output Continuous	1500Vrms max	*		
Transient	ANSI/IEEE C37.90.1	*		
CMR (50 or 60Hz) NMR (–3dB at 10kHz)	100dB 120dB per Decade above 10kHz	*		
Accuracy ⁽²⁾ Linearity	±0.03% Span ±0.01% Span	* *		
Stability Input Offset	±1µV/°C	*		
Output Offset Gain	±40ٰµV/°C ±25ppm of Reading/°C	*		
Noise		Quil Irma		
Input, 0.1 to 10Hz Output, 100kHz	0.4µVrms 10mVp-p	2µVrms *		
Bandwidth, –3dB Rise Time, 10 to 90% Span	10kHz 35µs	*		
Settling Time, to 0.1% Output Range	250µs See Ordering Information	*		
Output Resistance	50Ω	*		
Output Protection Output Selection Time	Continuous Short to Ground 6µs at C _{load} = 0 to 2000pF	*		
(to ±1mV of V _{OUT}) Output Current Limit	±8mA	*		
Output Enable Control	+0.8V	+		
Max Logic "0" Min Logic "1" Max Logic "1"	+2.4V	*		
Max Logic "1" Input Current "0,1"	+36V 0.5μΑ	*		
Power Supply Voltage	+5VDC ±5% 170mA Full Exc. Load,	*		
Power Supply Current	70mA No Exc. Load	*		
Power Supply Sensitivity Mechanical Dimensions	±2μV/% RTI ⁽³⁾ 2.28" x 2.26" x 0.60"	*		
(h)(w)(d)	(58mm x 57mm x 15mm)			
Environmental Operating Temperature Range	-40°C to +85°C	*		
Storage Temperature Range Relative Humidity	-40°C to +85°C 0 to 95% Noncondensing	*		
Emissions EN61000-6-4 Radiated, Conducted	ISM, Group 1 Class A	*		
Immunity EN61000-6-2 RF	ISM, Group 1 Performance A ±0.5% Span Error	*		
ESD, EFT	Performance B	*		
*Contact factory or your local Dataforth sales	office for maximum values.			

Ordering Information

Model (10kHz)	Type Bridge Input	Input Range	Excitation	Sens.	Output Range [†]
SCM5B38-01	Full	-10mV to +10mV	+3.333V	3mV/V	1, 2
SCM5B38-02	Full	-30mV to +30mV	+10.0V	3mV/V	1, 2
SCM5B38-03	Half	-10mV to +10mV	+3.333V	3mV/V	1, 2
SCM5B38-04	Half	-30mV to +30mV	+10.0V	3mV/V	1, 2
SCM5B38-05	Full	-20mV to +20mV	+10.0V	2mV/V	1, 2
SCM5B38-06	Full	- 33.3mV to +33.3mV	+3.333V	10mV/V	1, 2
SCM5B38-07	Full	-100mV to +100mV	+10.0V	10mV/V	1, 2

[†]Output Ranges Available

Output Range	Part No. Suffix	Example
1. –5V to +5V	NONE	SCM5B38-01
2. –10V to +10V	D	SCM5B38-01D



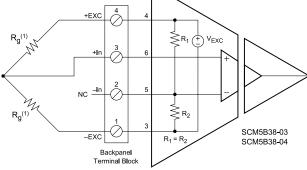
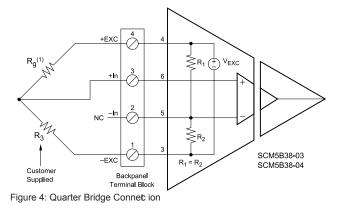


Figure 3: Half Bridge Connet ion



*Contact factory or your local Dataforth sales office for maximum values. NOTES:

* Same as -01, -02, -05, -06, -07 modules.

(1) Strain element. (2) Includes linearity, hysteresis and repeatability. (3) RTI = Referenced to input.

SCM5B38

Strain Gage Input Modules, Narrow Bandwidth

Description

Each SCM5B38 Strain Gage input module provides a single channel of strain gage input which is filtered, isolated, amplified, and converted to a high-level analog voltage output (Figure 1). This voltage output is logic switch controlled, which allows these modules to share a common analog bus without the requirement of external multiplexers.

The SCM5B modules are designed with a completely isolated computer side circuit which can be floated to \pm 50V from Power Common, pin 16. This complete isolation means that no connection is required between I/O Common and Power Common for proper operation of the output switch. If desired, the output switch can be turned on continuously by simply connecting pin 22, the Read-Enable pin, to I/O Common, pin 19.

The SCM5B38 can interface to full-bridge or half-bridge transducers with a nominal resistance of 100Ω to $10k\Omega$. A matched pair of bridge-completion resistors (to ±1mV at +10V excitation) allows use of low cost half-bridge or quarter-bridge transducers (Figures 2, 3, 4).

Strain gage excitation is provided from the module by a very stable 10V or 3.333V source. The excitation supply is fully isolated, allowing the amplifier inputs to operate over the full range of the excitation voltage. This feature offers significant flexibility in real world applications. Full scale sensitivities of 2mV/V, 3mV/V or 10mV/V are offered as standard. With 10V excitation, this results in $\pm 20mV$, $\pm 30mV$ or $\pm 100mV$ full scale input range producing $\pm 5V$ full scale output.

After initial field side filtering the input signal is chopped by a proprietary chopper circuit. Isolation is provided by transformer coupling, again using a proprietary technique to suppress transmission of common mode spikes or surges. The module is powered from +5VDC, \pm 5%

Features

- Interfaces to 100Ω Thru $10k\Omega$, Full-Bridge, Half-Bridge, or Quarter-Bridge Strain Gages
- High-Level Voltage Output
- 1500Vrms Transformer Isolation
- ANSI/IEEE C37.90.1 Transient Protection
- Input Protected to 240VAC Continuous
- · Fully Isolated Excitation Supply
- 160dB CMR
- 95dB NMR at 60Hz, 90dB at 50Hz
- 4Hz Signal Bandwidth
- ±0.03% Accuracy
- ±0.01% Linearity
- $\pm 1\mu$ V/°C Drift
- CSA C/US Certified
- CE and ATEX Compliant
- Mix and Match SCM5B Types on Backpanel

Special input circuits on the SCM5B38 module provide protection of the signal inputs and the isolated excitation supply up to 240VAC.

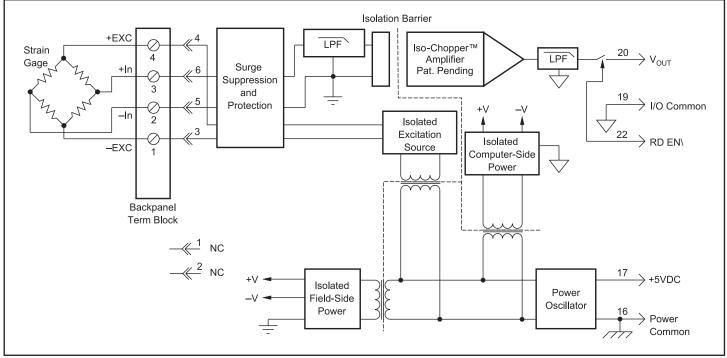


Figure 1: SCM5B38 Blok Diagram



SCM5B

Specifications Typical* at T₄ = +25°C and +5VDC power

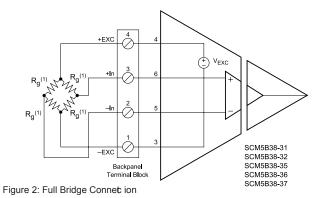
Specifications Typical* at T _A = +25°C and +5VDC power				
Module	Full Bridge SCM5B38-31,-32,-35,-36,-37	Half Bridge SCM5B38-33,-34		
Input Range Input Bias Current	±10mV to ±100mV ±0.5nA	*		
Input Resistance Normal	50MΩ	*		
Power Off Overload	40kΩ 40kΩ	*		
Signal Input Protection Continuous Transient	240Vrms max ANSI/IEEE C37.90.1	* *		
Excitation Output (-32, -34, -35, -37) Load Resistance	+10V ±3mV 300Ω to 10kΩ	* *		
Excitation Output (-31, -33, -36) Load Resistance	+3.333V ±2mV 100Ω to 10kΩ	*		
Excitation Load Regulation Excitation Stability	±5ppm/mA ±15ppm/°C	*		
Half Bridge Voltage Level (-34) Half Bridge Voltage Level (-33)	NA NA	+5V ±1mV +1.667V ±1mV		
Isolated Excitation Protection Continuous	240Vrms max	*		
Transient	ANSI/IEEE C37.90.1	*		
CMV, Input to Output Continuous	1500Vrms max	*		
Transient CMR (50 or 60Hz)	ANSI/IEEE C37.90.1 160dB	*		
NMR Accuracy (2)	95dB at 60Hz, 90dB at 50Hz	*		
Accuracy ⁽²⁾ Linearity Stability	±0.03% Span ±0.01% Span	*		
Input Offset Output Offset	±1μV/°C ±20μV/°C	*		
Gain	±20µV/ C ±25ppm of Reading/°C	*		
Noise Input, 0.1 to 10Hz	0.2µVrms	1µVrms		
Output, 100kHz Bandwidth, –3dB	200µVrms 4Hz	*		
Response Time, 90% Span	0.2s	*		
Output Range Output Resistance	See Ordering Information 50Ω	*		
Output Protection Output Selection Time	Continuous Short to Ground 6µs at C _{load} = 0 to 2000pF	*		
(to ±1mV of V _{OUT}) Output Current Limit	±8mA	*		
Output Enable Control	+0.8V	*		
Max Logic "0" Min Logic "1" Max Logic "1"	+2.4V	*		
Input Current "0,1"	+36V 0.5μΑ	*		
Power Supply Voltage Power Supply Current	+5VDC ±5% 170mA Full Exc. Load, 70mA No Exc. Load	*		
Power Supply Sensitivity	±2µV/% RTI ⁽³⁾	*		
Mechanical Dimensions (h)(w)(d)	2.28" x 2.26" x 0.60" (58mm x 57mm x 15mm)	*		
Environmental Operating Temperature Range	–40°C to +85°C	*		
Storage Temperature Range Relative Humidity	-40°C to +85°C 0 to 95% Noncondensing	*		
Emissions EN61000-6-4 Radiated, Conducted	ISM, Group 1 Class A	*		
Immunity EN61000-6-2 RF	ISM, Group 1 Performance A ±0.5% Span Error	*		
ESD, EFT	Performance B	*		

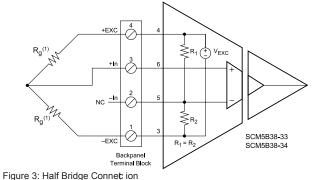
Ordering Information

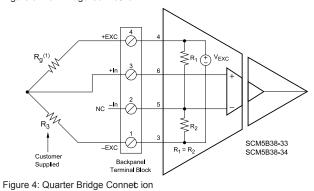
Model	Type Bridge Input	Input Range	Excitation	Sens.	Output Range [†]
SCM5B38-31	Full	-10mV to +10mV	+3.333V	3mV/V	1, 2
SCM5B38-32	Full	-30mV to +30mV	+10.0V	3mV/V	1, 2
SCM5B38-33	Half	-10mV to +10mV	+3.333V	3mV/V	1, 2
SCM5B38-34	Half	-30mV to +30mV	+10.0V	3mV/V	1, 2
SCM5B38-35	Full	-20mV to +20mV	+10.0V	2mV/V	1, 2
SCM5B38-36	Full	- 33.3mV to +33.3mV	+3.333V	10mV/V	1, 2
SCM5B38-37	Full	-100mV to +100mV	+10.0V	10mV/V	1, 2

[†]Output Ranges Available

Output Range	Part No. Suffix	Example
15V to +5V	NONE	SCM5B38-31
210V to +10V	D	SCM5B38-31D







NOTES:

*Contact factory or your local Dataforth sales office for maximum values.

* Same as -31, -32, -35, -36, -37 modules.
(1) Strain element.
(2) Includes linearity, hysteresis and repeatability.

(3) RTI = Referenced to input.