

Product Datasheet - Technical Specifications



More information in our Web-Shop at > www.meilhaus.com and in our download section.

Your contact

Technical and commercial sales, price information, quotations, demo/test equipment, consulting:

Tel.:	+49 - 81 41 - 52 71-0				
FAX:	+49 - 81 41 - 52 71-129				
E-Mail: sales@meilhaus.com					
Downloads:					

www.meilhaus.com/en/infos/download.htm

Meilhaus Electronic GmbHTel.Am Sonnenlicht 2Fax82239 Alling/GermanyE-Mat

 Tel.
 +49 - 81 41 - 52 71-0

 Fax
 +49 - 81 41 - 52 71-129

 E-Mail
 sales@meilhaus.com

Mentioned company and product names may be registered trademarks of the respective companies. Prices in Euro plus VAT. Errors and omissions excepted. © Meilhaus Electronic.

www.meilhaus.de



SITE-LOG LPMB-1

Product Specifications



OVERVIEW

The SITE-LOG LPMB-1 (high accuracy) is a 7-channel, battery powered, stand-alone voltage/current/temperature data logger, with storage up to 8 MB of data in non-volatile flash memory. Input process signals can be from sensors, transducers, transmitters or any other common voltage/current sources.

Its on-board temperature channel provides environment monitoring and temperature compensation.

Its aluminum enclosure makes it excellent in the harshest industrial environment.

Plug & Play USB port and versatile custom equation simplify communications and engineering unit conversion. 16-bit ADC makes it well suited for science and laboratory applications where precise and accurate measurements are critical. Simply plug the logger to computer's USB port, and the software automatically

recognizes it and handles the configuration, downloading, graph viewing and more...

FEATURES

High Data Resolution:

The 16-bit analog-to-digital converter meets most high-resolution requirements.

Large Memory Size:

The 8-Mega-Byte Memory stores years of measurements.

Programmable Input Ranges:


One on-board thermistor channel monitors ambient temperature. Seven rangeprogrammable external input channels cover wide measurement requirements.

Multiple Communication

Interfaces:

The SITE-LOG data loggers can be accessed via USB or Ethernet connections with auto baud rate of up to 115 kbps.

Its on-board TTL serial port and USB interfaces meet most communication requirements.



10-Year Battery Life:

The internal lithium battery provides over 10 years of instantaneous logging operation when sampling at an interval of one minute.

Fast Sampling Mode:

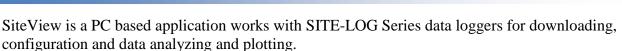
The SITE-LOG data loggers can log data with the sampling interval as fast as 20 milliseconds, replacing data acquisition devices.

Alarm and Excitation Output:

The SITE-LOG data logger notifies the alarm condition over alarm terminal strips or communication lines. (USB, Serial Port)

Excitation control turns on the power of external transmitter/transducer only when the logger is sampling.

SITEVIEW SOFTWARE FEATURES




Its user-friendly graphic interface plus powerful functionalities fit both novice and advanced users.

The versatility of custom equation and custom-line equation handle complicated measurement requirements.


Features:

✤ Support USB, Serial port and Ethernet connections for easy local and remote access

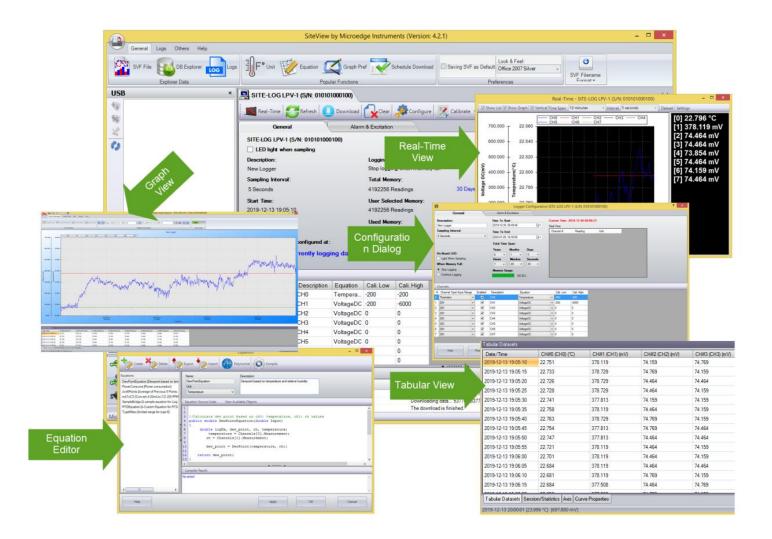


Rugged Physical Design:

The rugged aluminum enclosure and coated PCB makes the Site-Log data loggers perfect in the harshest industrial environment.



- ✤ Fast communication speed up to 115200 bps makes downloading fast
- Real-time view and chart recording replaces chart recording device
- Custom equation and custom-line equation solves scientific and laboratory algorithm difficulties
- Zoom in/zoom out, annotation/label of graph functions provide detailed view of data
- Multiple file loading allows easy data comparison
- Dynamic statistics provides detailed information of current zoomed view
- ★ Export to CSV, TXT, BMP, JPG, TIF, PNG, GIF file formats.



SPECIFICATIONS

Product Identification					
Product Name Site-Log					
Model	LPMB-1				
Inputs					
Connections	Pluggable terminal block for seven external channels, excitation controls and alarm outputs.				
Channels	One on-board thermistor temperature (-40° C ~ 70° C, -40° F ~ 158° F). CH1 ~ CH4(voltage): programmable range for each channel: 0 ~ 20 VDC, $-5 \sim +5$ VDC. CH5 ~ CH7 (current) programmable range for each channel: 4 ~ 20 mA, 0 ~ 50 mA.				
Resolution	0.0018%				
Accuracy	Thermistor channel: +/- 0.2°C(0°C ~ 70°C, 32°F ~ 158°F) Voltage channels:				
	+/- 0.05% FSR @ 25°C for 20V, 10V, 5V channels +/- 0.1% FSR @ 25°C for 2V channel				
	Current channels: +/- 0.1% FSR @ 25°C				
Input Impedance	For voltage channel: >1 MOhms				
Load Resistor	For current channel: 12 Ohms				
Protection	Voltage channel: +/- 40 VDC Current channel: +/-100 mA				
Alarms					
Channel Alarms	Two editable alarm thresholds per channel.				
Alarm OutputsALARM1 & A2/EXT terminal strips can be configured as alar Alarm-On: MOSFET(N-Channel) switch on. Alarm-Off: MOSFET(N-Channel) switch off. Max Power: 200mA @ 24VDC. With purchase of SiteView software, the Site-Log can report at to host PC via USB, Modem or Ethernet Device Server.					
Alarm-On Delay:	Programmable 0 - 10 minutes delay with 1-minute increments.				
Alarm Indicator	On-board LED lights in red when in alarm condition.				
On-board Memory					
Capacity	8 Megabytes (4 Mega measurements).				
Data Retention Over 20 years.					
Sampling & Logging					
Sampling Interval 20 milliseconds to 12 hours user selectable ^[1]					
Logging Mode	Stop recording or FIFO when memory is full.				
Logging Activation	Programmable instant, start delay or field push-button activation.				
Communications					

T i C			
Interface	USB(USB cable included).		
	AUX(RJ11) for direct TTL level communications.		
	With purchase of DeviceServer Kit, the Site-Log logger can be connected		
	to Ethernet for remote access.		
Baud Rate	Auto-detect baud rate from 2400 to 115200 bps on both USB and AUX		
	ports.		
Battery			
Power	Built-in 3.6V Lithium Battery.		
Life Cycle	10 years based on 1 minute sampling interval.		
Software			
SiteView ^[2]	Configuration, downloading, plotting, real-time view, custom calibration		
	and custom equation.		
Software Requirements	Computer with 1.0 GHz or faster processor		
_	256 MB Memory or higher		
	1.0 GB of available hard-drive space or higher		
	Windows XP with SP2 or later, Vista, Window 7		
	At least one USB port or one COM port		
Physical			
Material	Aluminum enclosure.		
PCB Treatment	Conformal coating.		
Dimension	88 X 64.2 X 24 mm (3.46 X 2.53 X 0.95 inches)		
Weight	200g.		
Mounting	Probe/Wall-mount holes for hanging/mounting.		
Others			
LED Indicator	Tri-Color LED: (can be disabled for power saving)		
	Normal Sampling: green when sampling		
	Alarm: red when sampling		
	Low Battery: amber when sampling.		
Excitation Control	A2/EXT terminal strip can be configured as excitation control output for		
	driving the power of connected devices.		
	Warm-up delay Interval settings: 10 to 240 seconds with 10-second		
	increments.		
Operating Environment $-40 \sim +70^{\circ}$ C (-40° F $\sim 158^{\circ}$ F), $0 \sim 95\%$ RH non-condensing.			
Clock Accuracy	+/- 1 minute per month.		
Approvals	CE, FCC		
**			

[1]: Maximum enabled channel: 1 for 20ms interval, 2 for 30ms, 8 for 40ms or bigger interval. External power supply required if the sampling interval is less than 1 second.

[2]: Sold separately.

LOGGING CAPACITY TABLE

Sampling Interval	Enabled Channel	Logging Capacity	Sampling Interval	Enabled Channel	Logging Capacity
1 minute	1	8 years	1 second	1	48 days
1 minute	2	4 years	1 second	2	24 days
1 minute	8	1 year	1 second	8	6 days
10 seconds	1	285 days	100 ms	1	4 days
10 seconds	2	242 days	100 ms	2	2 days
10 seconds	8	60 days	100 ms	8	14.4 hours