

Product Datasheet - Technical Specifications



More information in our Web-Shop at **www.meilhaus.com** and in our download section.

Your contact

Technical and commercial sales, price information, quotations, demo/test equipment, consulting:

Tel.: +49 - 81 41 - 52 71-0

FAX: +49 - 81 41 - 52 71-129

E-Mail: sales@meilhaus.com

Downloads:

www.meilhaus.com/en/infos/download.htm

Meilhaus Electronic GmbH | Am Sonnenlicht 2 82239 Alling/Germany

 Tel.
 +49 - 81 41 - 52 71-0

 Fax
 +49 - 81 41 - 52 71-129

 E-Mail
 sales@meilhaus.com

Mentioned company and product names may be registered trademarks of the respective companies. Prices in Euro plus VAT. Errors and omissions excepted.
© Meilhaus Electronic.

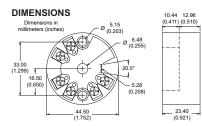


Transmitters: ST130 Series

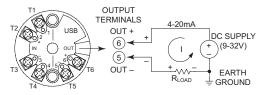
ST131 RTD input head-mount transmitter







OUTPUT CONNECTIONS





100 ohm Pt RTD or 0-900 ohm input ◆ 4-20mA output ◆ Loop-powered, 9-32V DC

Description

The ST131 is a low-cost two-wire transmitter that converts a 100 ohm Platinum RTD sensor input to a proportional 4-20mA signal. Power is received from the output loop current. The transmitter provides sensor excitation and includes linearization, lead-wire compensation, and lead-break detection functions. Setup and calibration are fast and easy with a convenient USB connection to your PC and Acromag's Windows configuration software.

Advanced signal processing capabilities, variable range input, and convenient USB programming make this instrument a very versatile temperature transmitter for RTD and resistance elements. These transmitters are designed to withstand harsh industrial environments and operate reliably across a wide temperature range with very low drift. They feature RFI, EMI, ESD, EFT, and surge protection plus low radiated emissions.

Key Features & Benefits

- Easy setup and digital calibration via USB with Windows configuration software
- Flexible RTD or linear resistance input ranges
- Supports any 100 ohm Pt RTD (375-393 alpha)
- High accuracy and linearity
- Advanced analog signal conditioning ASIC eliminates digitization errors
- Low temperature drift
- Fast response time (< 500µS)
- Programmable over/under-range limits
- Selectable upscale or downscale operation for sensor errors and lead-break detection
- NAMUR NE43 compliant fault response
- Reverse polarity protected with non-polarized output
- Mounts in DIN Form B sensor heads
- Optional DIN rail adapter
- Wide ambient operation (-40 to 80°C)
- Hardened for harsh environments
- CE Compliant. UL/cUL Class 1 Div 2 Zone 2 approvals. ATEX Certified.



ST130 Series Transmitter
Configuration Software
is downloadable (FREE)
from www.acromag.com.





Transmitters: ST130 Series

ST131 RTD input head-mount transmitter

Performance Specifications

IMPORTANT: To prevent damage or errors from grounded PCs and surges, Acromag strongly recommends use of the USB-ISOLATOR when configuring an ST130 transmitter.

USB Interface

USB Connector

USB Mini-B type socket, 5-pin.

USB Data Rate

12Mbps. USB v1.1 and 2.0 compatible.

USB Transient Protection

Transient voltage suppression on power and data lines.

USB Cable Length

5.0 meters maximum.

Driver

Not required. Uses built-in Human Interface Device (HID) USB drivers of the Windows operating system.

Input

Input Configuration

Two-, three- or four-wire sensor input connections.

Input Ranges

100 ohm Platinum RTD, alpha = 375-393, 385 (default), -50 to 900°C (-58 to 1652°F).

0 to 900 ohms linear resistance.

Programs in °C or ohmic integers only.

Zero Adjust

RTD 3/4 wire: -50, -17.78, or 0°C (-58, 0, 32°F). RTD 2 wire: 0°C (32°F) fixed.

RES: 0 or 100 ohms. Full-Scale Adjust

RTD: up to 900°C (1652°F), 50°C (58°F) span minimum. Resistance: up to 900 ohms, 8 ohm span minimum.

Excitation Current

0.5mA, nominal.

Lead-Wire Compensation

25 ohms per lead.

Lead Break (Sensor Burnout) Detection

Configurable for either upscale or downscale.

Output

Output Range

4 to 20mA DC.

Under-scale limit adjustable for 2.1 to 3.6mA, nominal. Over-scale limit adjustable for 21 to 30mA, nominal.

Output Fault Limits (Sensor Fault)

0.4mA below selected under-scale threshold and 1.0mA above over-scale threshold, typical.



Output Compliance

RLOAD = (VSUPPLY - 9V) / 0.02A. RLOAD = 0 to 750 ohms @ 24V DC.

Output Accuracy

Better than ±0.1% of span, typical for spans less than 500°C. Includes the effects of repeatability, terminal point conformity, and linearization, but does not include sensor error.

Ambient Temperature Effect

Better than ±0.010% per °C of input span or ±80ppm/°C, typical. Includes the combined effects of zero and span drift over temperature.

Output Response Time

500µS, typical with 250 ohm load.

Environmental

Operating temperature -40 to 80°C (-40° to 176°F).

Storage temperature

-40 to 85°C (-40 to 185°F).

Relative humidity

5 to 95% non-condensing.

Power Requirement

9-32V DC SELV (Safety Extra Low Voltage), 28mA max.

Isolation

Not isolated.

Shock and Vibration Immunity

Vibration: 5g, per IEC 60068-2-64. Shock: 50g, per IEC 60068-2-27.

Radiated Emissions

BS EN 61000-6-4, CISPR 16.

Radiated Field Immunity (RFI)

BS EN 61000-6-2, IEC 61000-4-3.

Conducted RF Immunity (CRFI)

BS EN 61000-6-2, IEC 61000-4-6.

Electrostatic Discharge (ESD)

BS EN 61000-6-2, IEC 61000-4-2.

Electrical Fast Transient (EFT)

BS EN 61000-6-2, IEC 61000-4-4.

Surge Immunity

BS EN 61000-6-2, IEC 61000-4-5. Approvals

CE compliant. UL/cUL listings. ATEX Certified. Designed for Class I; Division 2; Groups ABCD; Zone 2. 1 3 G Ex nA IIC T4 Gc -40°C \leq Ta \leq +80°C

Physical

General

General purpose enclosure with potted circuit designed for mounting in DIN Form B connection heads.

DIN-Rail Mounting

Using optional ST130-DIN adapter, unit can mount to 35x15mm, T-type or G-type DIN rails.

Case Material

Self-extinguishing polycarbonate ABS plastic, UL94 V-0 rated base material. USB dust cap material is Santoprene, 251-70W232.

Printed Circuit Board

Military grade fire-retardant epoxy glass per IPC-4101/98 with humi-seal conformal coating.

I/O Connectors

Barrier strip type, captive screw terminals. Wire range: AWG #14-28 solid or stranded.

Dimensions

Diameter = 44.5mm (1.752 inches), Height = 23.4mm (0.921 inches). Conforms to DIN 43 729 Form B size requirements.

Shipping Weight

0.5 pounds (0.22 Kg) packed.

Ordering Information

Models

ST131-0600

Transmitter, 100 ohm Pt RTD input, CE Compliant. Default calibration: Pt385 RTD, 3-wire, 0-200°C input, 4-20mA output, upscale fault detect.

Same as ST131-0600 plus UL/cUL Class 1 Div 2 Zone 2 approval and ATEX Certified.

If mounting screws are required, order one ST130-MTG with each unit.

Services

ST13x-Config/Cal

Factory custom configuration/calibration service. Specify input type, input/output zero and full-scale values, filtering, and sensor fault settings on order.

Software

ST13C-SIP

Software Interface Package. Includes configuration software (ST130-CONFIG), isolator (USB-Isolator) and two USB cables (Part # 4001-112, 4001-113) for Acromag ST130 Series head-mount transmitters. One (1) kit recommended per customer.

Accessories

Connection Head Enclosures

See Bulletin 8400-630 or www.acromag.com for info.

ST130-DIN

DIN-rail adapter.

ST130-MTG

Replacement mounting kit (screws and relief springs) for installing ST130 transmitter in a DIN Form B connection head.

USB-ISOLATOR

USB-to-USB isolator, includes USB cable (4001-112).



Transmitters: ST130 Series

Mounting Accessories Enclosures, adapters, mounting kits



Simplifies mounting of ST130 Series transmitters ◆ Ideal for mounting in the field or in a control room

Description

For your convenience, Acromag offers a variety of head-mount enclosures and other mounting accessories to simplify your system installation.

Ordering Information

NOTE: For more information visit www.acromag.com.

Mounting Accessories

ST130-MTG

Replacement mounting Kit - Includes two (2) M4 mounting screws, (2) 6-32 mounting screws, and (2) two relief springs for mounting an ST130 transmitter in a DIN Form B connection head.

4001-115K

Explosion-Proof Aluminum Connection Head -FM/FMC, Class I, Division 1, Groups A, B, C, D, T6; Class II, III, Division 1, Groups E, F, G, T6; NEMA 4 rated. Includes M4 mounting screws and springs.

4001-116K

Explosion-Proof Stainless Steel Connection Head -FM/FMC, Class I, Division 1, Groups A, B, C, D, T6; Class II, Division 1, Groups E, F, G, T6; Class III, NEMA 4X rated. Includes M4 mtg screws and springs.

4001-117K

General-Purpose Aluminum Connection Head -NEMA 4X and IP68 rated. Includes M4 mounting screws and springs.

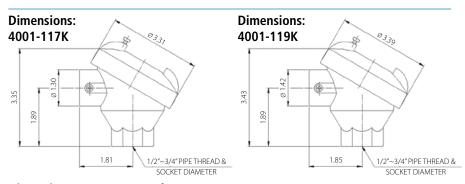
4001-119K

General-Purpose Cast Iron Connection Head -NEMA 4X rated. Includes M4 mtg screws and springs.

ST130-DIN

Series ST DIN Rail Adapter – Includes a DIN rail bracket with mounting screws that connects a ST130 transmitter to a 35mm T-type or G-type DIN rail. Includes M4 mounting screws and springs.





ST130-DIN

DIN-rail Adapter

Includes ST130-MTG

