

# **Product Datasheet - Technical Specifications**



More information in our Web-Shop at > www.meilhaus.com and in our download section.

#### Your contact

Technical and commercial sales, price information, quotations, demo/test equipment, consulting:

Tel.:	+49 - 81 41 - 52 71-0
FAX:	+49 - 81 41 - 52 71-129
E-Mail:	sales@meilhaus.com
Downlo	bads:

www.meilhaus.com/en/infos/download.htm

Meilhaus Electronic GmbHTel.Am Sonnenlicht 2Fax82239 Alling/GermanyE-Mat

 Tel.
 +49 - 81 41 - 52 71-0

 Fax
 +49 - 81 41 - 52 71-129

 E-Mail
 sales@meilhaus.com

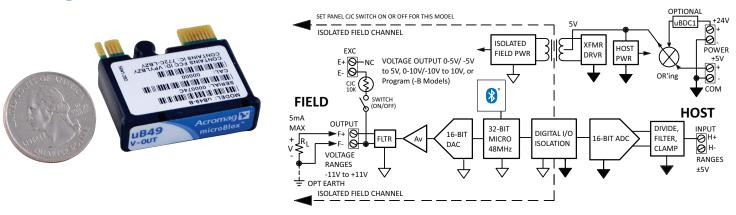
Mentioned company and product names may be registered trademarks of the respective companies. Prices in Euro plus VAT. Errors and omissions excepted. © Meilhaus Electronic.

## www.meilhaus.de

## uB49 DC Voltage Field Output

# Ex User CE CE

# <table-of-contents> Bluetooth<sup>®</sup>



Bluetooth<sup>®</sup> wireless configuration option < DC voltage field output < Voltage field input

### Description

**Field Output:** ±5V, ±10V, 0-5V, 0-10V **Host Input:** ±5V, ±10V, 0-5V, 0-10V or programmable ±10V

Acromag's microBlox<sup>™</sup> uB Series I/O modules offer a compact, high-performance solution for interfacing sensors and field devices with data acquisition systems. uB signal conditioning modules are ideal to isolate, filter, convert and amplify a wide variety of signal types for test, measurement and control systems. Just plug uB modules into 4, 8, or 16-channel backpanels in any mix for a high-density analog I/O interface. Channel-to-channel isolation provides optimal noise and surge protection from ground loops, spikes, and high common mode voltages.

The uB49 model conditions a DC voltage signal received from the host system to drive a scaled process voltage field output signal. It functions as an isolated, voltage-controlled voltage source to drive field instruments.

Bluetooth wireless technology versions enable configuration using a smart phone or tablet. Acromag's Agility<sup>™</sup> app, available for Android<sup>™</sup> and iOS<sup>®</sup> mobile devices, helps you vary input/ output ranges and scaling to your specific application. The Agility app can also set an alarm output function with a setpoint limit and deadband. Other app functions include polling inputs, trending values in a shareable chart, updating calibration, and diagnostic troubleshooting.

For cost-sensitive projects, a commercial-grade version is available (-CG models). These units offer similar performance, but over a limited temperature range and lack hazloc approvals.

Backpanels provide power, I/O wiring terminals, and host access to an industry-standard analog signal bus. Modules are hot-swappable without screws. Data acquisition boards can access all host I/O signals on the DB25 bus connector.



### **Key Features & Benefits**

- Wide variety of input and output ranges
- Mixes with different I/O types on compact 4, 8, or 16 channel backpanels
- Select fixed I/O range models or Bluetooth wireless technology user-configurable models
- Cost-saving commercial-grade versions available for less demanding applications
- Android<sup>®</sup> and iOS<sup>®</sup> apps simplify wireless configuration with a smartphone or tablet
- Mobile app configures I/O ranges, sets scaling, calibrates and performs diagnostics
- Optional alarm function with setpoint and deadband control driving 0/5V host output
- Poll and trend I/O values to sharable charts
- High accuracy, noise immunity, and stability
- Isolated field-to-host and channel-to-channel (1500Vac peak, 250Vac/354Vdc continuous)
- Over-molded I/O circuits offer superior shock, vibration, moisture, and dust protection.
- Wide operating temperature range
- UL/cUL Class I, Div 2, ABCD and ATEX Zone 2 hazardous location approvals





## uB49 DC Voltage Field Output

### **Performance Specifications**

See Backpanels for additional system specifications.

#### Field Input

Field Range Fixed ranges: ±5V, 0-5V, ±10V, 0-10V User-configurable -B models: ±10V

A/D Resolution 16-bit A/D, ±5V/±10V: 1/60275. 0-5V/0-10V: 1/30137.

Resistance  $103.1K\Omega$ 

Input Sample Rate 1200sps

Normal Mode (Bandwidth) 100Hz minumin, -3dB at 102Hz typical

Protection TVS & diode-to-rail clamps built-in

#### Host Output

#### Host Range

Fixed ranges: ±5V, 0-5V, ±10V, 0-10V User-configurable -B models: ±10V

#### D/A Resolution

±5V: 1/29701 0-5V: 1/14850 ±10V: 1/59401 0-10V: 1/29700

Output Over-Range ±11V, typical

Output Load

10V into  $2K\Omega$  minimum or 5mA maximum

Response Time:

Output Step 0-98% of 5V into 5K  $\!\Omega$  load in 9ms, typical

#### General

Power Consumption 0.28W maximum, 56mA from +5V maximum w/ 5mA field load

#### Effective Resolution

The least of input (A/D) and output (D/A) resolution: uB49-01/-02: 1/29701. uB49-03: 1/14850. uB49-04: 1/30137. uB49-05: 1/59401. uB49-06: 1/29700. uB49-07: 1/59401

#### Accuracy

Better than ±0.1%. 0.05% typical -CG models: Better than ±0.125%. 0.075% typical

Non-Linearity Better than ±0.05%, typical

#### Noise

Better than 0.03% of span p-p rms Ambient Effect

Better than ±80ppm/°C

Common Mode 100dB typical, 50-60Hz

#### Dimensions

Height: 1.380" with connectors. 0.970" without Width: 0.425" Lenath: 1.425"

#### Environmental

**Operating Temperature** -40 to 80°C (-40° to 176°F) -CG models: 0 to 55°C (32 to 131°F)

Storage Temperature -40 to 85°C (-40° to 185°F)

Relative Humidity 0 to 95% non-condensing

Power Requirement 5V powered.10-32V power optional (requires uBDC1 power module & backpanel)

#### Safety Isolation

Field channels are individually isolated field channelto-field channel and from the field to the host I/O bus (host group include 5V power) for commonmode voltages up to 250V AC, or 354V DC off DC power ground, on a continuous basis (will withstand 1500VAC HIPOT/dielectric strength test for one minute without breakdown). This complies with test requirements of ANSI/ISA-82.01-1988 for voltage rating specified.

# Shock and Vibration Immunity Conforms to:

IEC 60068-2-6: 10-500 Hz, 4G, 2 hours/axis, for sinusoidal vibration.

IEC 60068-2-64: 10-500 Hz, 4G-rms, 2 hours/axis , for random vibration.

EC 60068-2-27: 25G, 11ms half-sine, 18 shocks at 6 orientations, for mechanical shock.

#### Electromagnetic Compatibility (EMC) Compliance

Minimum immunity per BS EN 61000-6-1 (2007): CE marked, per EMC Directive 2004/108/EC. Electrostatic Discharge Immunity (ESD), per IEC 61000-4-2 Radiated Field Immunity (RFI), per IEC 61000-4-4

Electrical Fast Transient Immunity (EFT), per IEC 61000-4-4

Surge Immunity, per IEC 61000-4-5

Conducted RF Immunity (CRFI), per IEC 61000-4-6

#### Emissions

Class B product with emissions per BS EN 61000-6-3 (2007+A1:2011): enclosure port, per CISPR 16 Low voltage AC mains port, per CISPR 16

#### Approvals

CE compliant. RoHS Compliant. UL/cUL Class 1, Division 2, Groups ABCD. ATEX Zone 2. No UL or ATEX on -CG models.

### **Ordering Information**

To order commercial grade modules & backpanels append with -CG (except -B & UBDC-1 models), e.g. uB49-01-CG. Note: -CG modules should be paired with only -CG panels.

Model	Field Output	Host Input
<u>uB49-01</u>	±5V	0 to +5VDC
<u>uB49-02</u>	±5V	±5V
<u>uB49-03</u>	0V to +5V DC	±5V
<u>uB49-04</u>	±10V	0V to +10VDC
<u>uB49-05</u>	±10V	±10V
<u>uB49-06</u>	0V to +10V	±10V
<u>uB49-07</u>	±10V	±5V
<u>uB49-B</u>	Configurable ±10V	Configurable ±10V

#### Configuration using Agility<sup>™</sup> Config. Tool via Bluetooth technology

The <u>Acromag Agility</u><sup>™</sup> configuration tool is a mobile application that allows easy setup, calibration, and reconfiguration of microBlox<sup>™</sup> I/O modules.

Bluetooth wireless technolgy microBlox<sup>™</sup> modules (-B models) allow their input and output ranges to be wirelessly reconfigured and calibrated using a smart phone or tablet. This mobile app. supports smart devices with Android 4.3 or later or iOS 5.0 or later. You can download the Agility application free of charge from the Google Play<sup>™</sup> store at <u>play.google.</u> <u>com</u> (Android), or the Apple<sup>®</sup> App Store<sup>®</sup> at <u>itunes.apple.com</u> (Apple iOS).

#### Accessories

Model	Description
<u>uBDC1</u>	Non-isolated, 10-32V: 5V/1A power supply
<u>uB04</u>	4 channel panel, surface mount
<u>uB04D</u>	4 channel panel, DIN rail mount
<u>uB08</u>	8 channel panel, surface mount
<u>uB08D</u>	8 channel panel, DIN rail mount
<u>uB16</u>	16 channel panel, surface mount
<u>uB16D</u>	16 channel panel, DIN rail mount



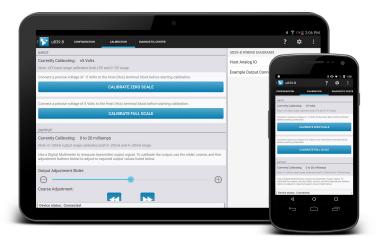
# Acromag Agility<sup>™</sup> Config Tool Mobile Application

The Agility<sup>™</sup> Config Tool is a mobile application that allows easy setup and configuration of Acromag microBlox<sup>®</sup> Series signal conditioners and alarms.

You can download the Agility application free of charge from the Google Play<sup>™</sup> store at <u>play.</u> <u>google.com</u> (Android), or the Apple<sup>®</sup> App Store<sup>®</sup> at <u>itunes.apple.com</u> (Apple iOS).

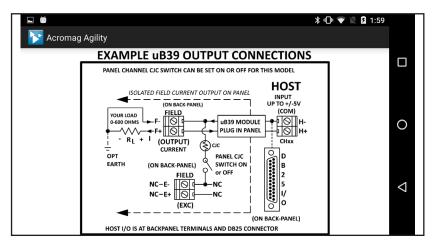
Demo the software, no need for a module. To enter demo mode simply tap the price icon in the upper left corner 8 times.

# 😵 Bluetooth°



±5 Volts  Host Analog	NG DIAGRAMS g IO tiput Connections
t5 Volts   t5 Volts   t5 Volts   t5 Volts   t5 Volts   t5 Volts   t5 Xample 0  t5	-
V =     4.000     mA       V =     20.000     mA	tiput Connections
ge: 4 to 20 milliamps V = 4.000 mA V = 20.000 mA maximum is a customizable advertisement name which displayed when scanning for devices.	
V =     4.000     mA       V =     20.000     mA	
V =     4.000     mA       V =     20.000     mA   me is a customizable advertisement name which displayed when scanning for devices.	
V = 20.000 mA me is a customizable advertisement name which displayed when scanning for devices.	
me is a customizable advertisement name which displayed when scanning for devices.	
Acromag uB39-B	
READ CONFIGURATION	
WRITE CONFIGURATION	
Connected	

With a couple of taps, quickly configure input, output, unit and scaling options.



Quick and easy access to the wiring diagram, even offline without internet access.

## **Key Features & Benefits**

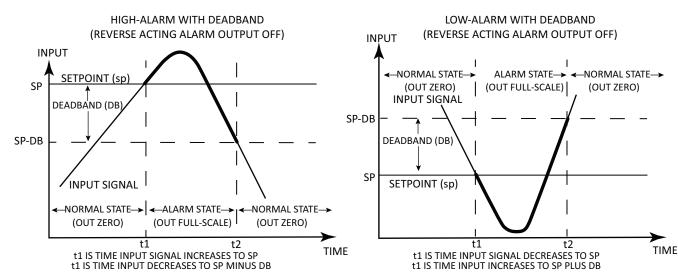
- Connects to microBlox signal conditioners via Bluetooth wireless technology
- Requires the use of a smart device
- Configures and calibrates microBlox UB Series products via phone or tablet running Android 4.3 or later or iOS 8.1 or later.
- View wiring diagrams, even without an internet connection
- Perform quick and easy field diagnostics and troubleshooting
- Ideal for field technicians
- Trend and share field data





# Acromag Agility<sup>™</sup> Config Tool Mobile Application

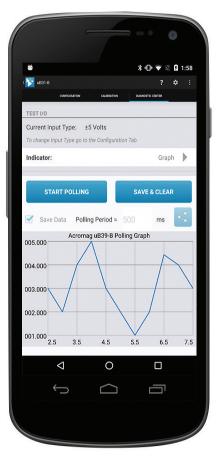
## Alarm Function



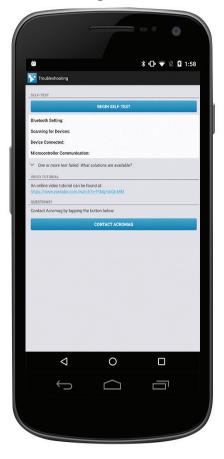
## Calibration



Data Logging



Diagnostics



The Bluetooth® word mark and logos are registered trademarks owned by the Bluetooth SIG, Inc. and any use of such marks by Acromag is under license other trademarks are property of their respective owners. Copyright © Acromag, Inc. 2019. Data subject to change without notice. Printed in USA 10/2019